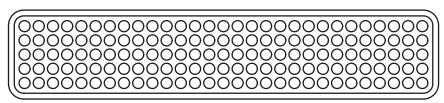


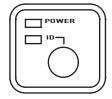


Hardware User Manual

Q-SYS NV-32-H Network Video Endpoint for the Q-SYS Ecosystem









EXPLANATION OF TERMS AND SYMBOLS

The term "WARNING!" indicates instructions regarding personal safety. If the instructions are not followed the result may be bodily injury or death.

The term "CAUTION!" indicates instructions regarding possible damage to physical equipment. If these instructions are not followed, it may result in damage to the equipment that may not be covered under the warranty.

The term "IMPORTANT!" indicates instructions or information that are vital to the successful completion of the procedure.

The term "NOTE" is used to indicate additional useful information.



The intent of the lightning flash with arrowhead symbol in a triangle is to alert the user to the presence of un-insulated "dangerous" voltage within the product's enclosure that may be of sufficient magnitude to constitute a risk of electric shock to humans.



The intent of the exclamation point within an equilateral triangle is to alert the user to the presence of important safety, and operating and maintenance instructions in this manual.



IMPORTANT SAFETY INSTRUCTIONS



Refer to Safety Information and Regulatory Statements Q-SYS NV-32-H 4K60 Network Video for important information.

Warranty

For a copy of the QSC Limited Warranty, visit the QSC website at www.gsc.com

What's in the Box

DSC 3	(1x) Q-SYSNV-32-H		Power 2-POS 5.08 Pitch		(2x) GPIO 5-POS 3.5 Pitch	(1x) Foam Spacer
	(2x) Rack-Ear Cover Label 1/4, 1RU		(1x) Rack-Ear over Label		Joining Plate	(2x) Rack Spacer Plate
	(2x) Rack Ear 1/4,1RU		(1x) Rack Ear	Ty.	(6x) Phillips Pan Head M4 x 7 mm	(6x) Phillips Flathead M3 x 6 mm
		Safety Ins	(1x) NV-32-H structions 0-001542		(1x) QSC Warranty TD-000453	

2

Introduction

The Q-SYS NV-32-H is a network video endpoint native to the Q-SYS Ecosystem, serving as a multi-stream, software-configurable HDMI encoder/decoder that enables network-based video distribution. Optimized for the meeting room, the Q-SYS NV-32-H delivers the right balance of high quality (supporting resolutions up to 4K60 4:4:4), low-latency and network-efficient video distribution across a standard gigabit infrastructure.

Powering the Q-SYS NV-32-H



WARNING!: To avoid risk of electric shock, this equipment must only be connected to a supply mains with protective earth when using class I power supply.

The Q-SYS NV-32-H has a flexible power solution that allows the integrator to choose to use either a 48VDC power supply or a 802.3bt PoE++ injector. Please note that 802.3bt is a high-power over Ethernet standard that allows for up to 71W of power delivered to end-point devices over standard Ethernet cabling. Equipment meeting the 802.3bt standard is required to power the Q-SYS NV-32-H. The Q-SYS NV-32-H will not work using PoE or PoE+ (802.3at) equipment.

With either power solution please make sure to follow the safety instructions for the specific power supply or injector chosen. For details on the 48vDC or PoE++ power supply requirements please see the product specifications at the end of this document.

3

Installation

Ventilation

Minimum open space of 6 inches measured from the back of the Q-SYS NV-32-H.

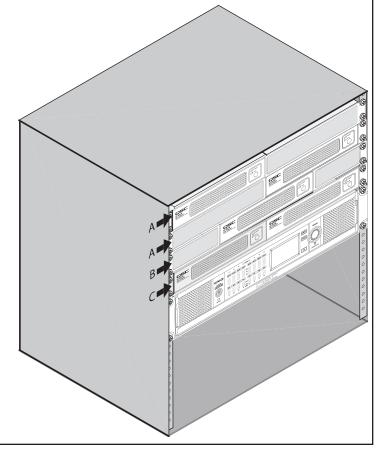


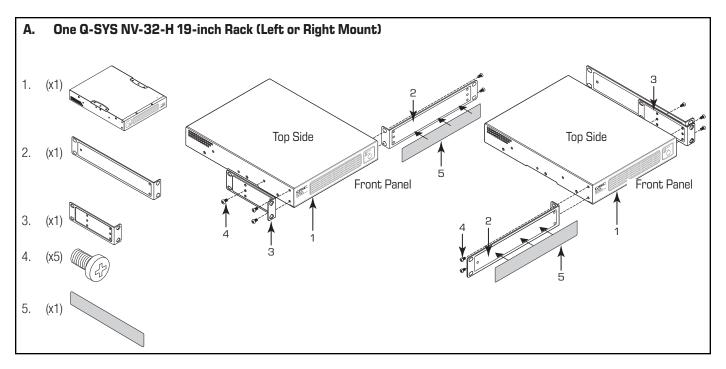
NOTE: In order to provide adequate dissipation of heat, keep the space directly to the rear of the Q-SYS NV-32-H free of obstacles.

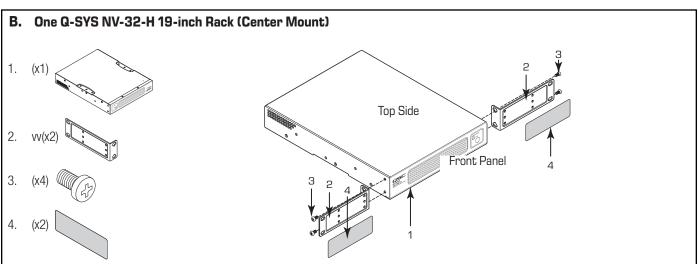
Select the Installation Configuration

Choose one of the following configuration options:

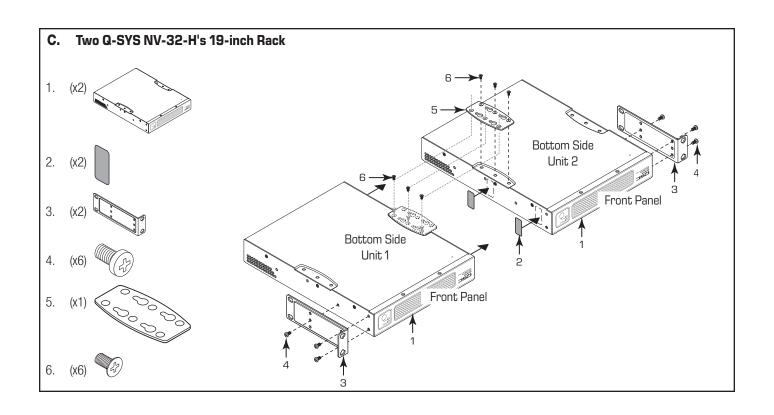
- A. One Q-SYS NV-32-H 19-inch Rack (Left or Right Mount)
- **B.** One Q-SYS NV-32-H 19-inch Rack (Center Mount)
- C. Two Q-SYS NV-32-H's 19-inch Rack
- D. One Q-SYS NV-32-H Half Rack
- **E.** Under Table or on Wall

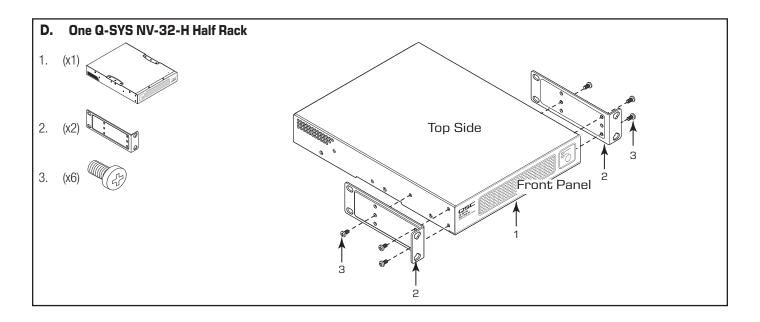




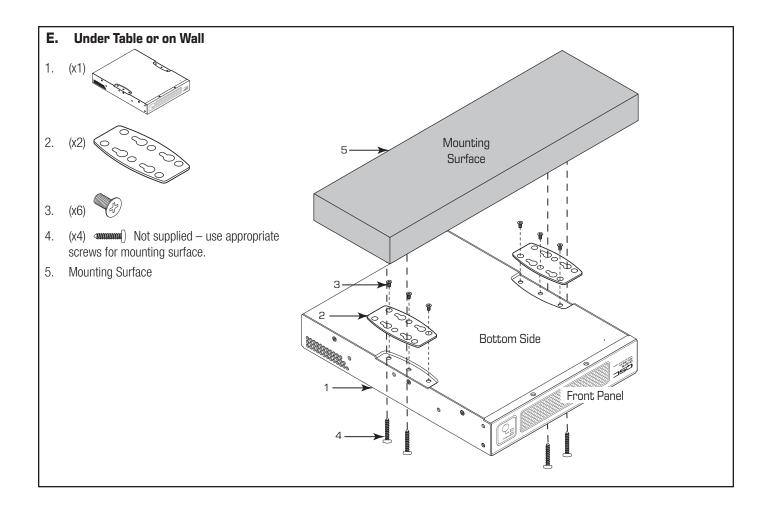


4

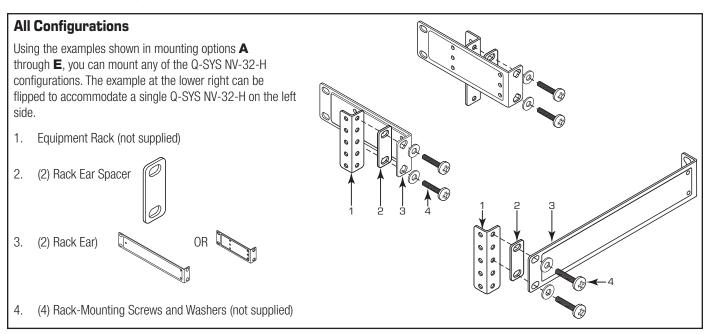




5



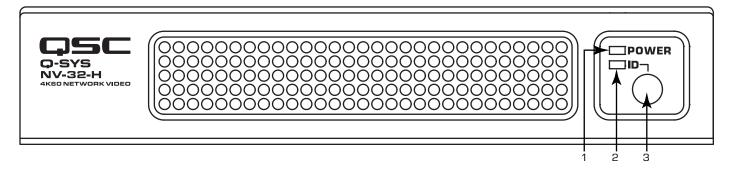
Rack Mounting Options



6

Features

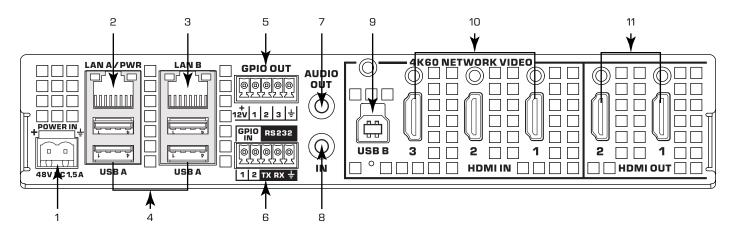
Front Panel



- Figure 1 -

- Power LED illuminates blue when the Q-SYS NV-32-H is powered on
- 2. **ID LED** LED blinks when placed into ID Mode via ID Button or Q-SYS Configurator Software
- 3. **ID Button** Locates the Q-SYS NV-32-H in Q-SYS Designer GUI and Configurator

Rear Panel




— Figure 2 —

- External Power Input 48 VDC 1.5 A Auxiliary power, 48 VDC, 1.5A, 2-pin Euro connector
- LAN A/ PoE ++ connection for Q-LAN network, 802.3bt power, RJ-45 connector
- 3. **LAN B** RJ-45 connector, not active at initial release
- USB Type A USB type A host connectors (blue connector is for USB 3.0 connection). 1.0 A, total, is available for all four Type-A USBs.
- 5. GPIO Out
 - 12 VDC Output 12 V, 0.2 A output used for GPIO signals.
 - **GPIO Outputs** 3 outputs, open collector (24 V, 0.2 A maximum) with pull up to +3.3 V, (pins 1-3 equal pins 1-3 in the Q-SYS Designer GPIO Output component.
 - Ground Use this ground reference for 12 VDC and GPIO outputs.

- 6. **GPIO Inputs / RS-232**
 - GPIO Inputs 2 inputs, 0-24 V analog input, or contact closure, pins 1-2 equal pins 1-2 in the Q-SYS Designer GPIO Input component).
 - RS-232 Transmit and Receive
 - **Ground** Use this ground reference for GPIO inputs and RS-232.
- Analog Audio Output 3.5 mm connector unbalanced stereo line output
- Analog Audio Input 3.5 mm connector unbalanced stereo mic/line input
- 9. **USB B** USB Type B Device connector for web conference integration
- 10. **HDMI Inputs** HDMI 2.0 Input with support for HDCP 2.2 and HDCP 1.4
- 11. **HDMI Output** HDMI 2.0 Output with support for HDCP 2.2 and HDCP 1.4

Dimensions



Specifications

Video I/O				
HDMI 2.0 inputs	Three HDMI inputs capable of receiving source input video formats up to 4K60 4:4:4			
HDMI 2.0 outputs	Two HDMI outputs capable of scaling and outputting video formats up to 4K60 4:4:4			
Scaler	Each HDMI output features a robust, polymorphic 4K60 4:4:4 scaler than can accommodate the most challenging resolution and frame rate conversions.			
Audio I/O				
HDMI inputs	8-channel PCM audio, Q-SYS routable			
HDMI outputs	8-channel PCM audio, Q-SYS routable			
Analog audio input Signal-to-noise: THD+N: Input frequency response: Input Impedance (unbalanced):	3.5 mm unbalanced stereo mic/line input Q-SYS routable 80 dB 0.009% @ 0 dB 20 Hz to 20 kHz +0.05% / -0.5% 5 kΩ nominal Analog to digital converters: 24 bit, 48 kHz			
Analog audio output Signal-to-noise: Output frequency response:	3.5 mm unbalanced stereo line output Q-SYS routable 90 dB THD+N: 0.0167% @ 0 dB 20 Hz to 20 kHz +0.2% / -0.5%			
Other Connectors				
External power supply	48 VDC Nominal, 1.5 A on 2-pin Euro connector			
GPI0	Euro connector for extension of Q-SYS Control to third-party devices, user configurable			
LAN A	Gigabit LAN connection for interface with Q-LAN; PoE++			
PoE++ (Power over Ethernet) specification/wattage	Conforms to IEEE 802.3bt Type 4 specification, PD class 8 (71W at PD, 90W at PSE)			
LAN B	No functionality at initial release			
RS-232	Three-pin Euro connector for extension of Q-SYS Control to third-party devices, user configurable			
USB Type A	USB type A host connectors (blue connector is for USB 3.0 connection). 1.0 A total is available for all four Type-A USBs.			
General				
Dimensions	8.66 in x 11.28 in x 1.72 in 220 mm x 286.6 mm x 43.6 mm			
Weight	4.0 lb (1.81 kg)			
Mounting options	Rack- (1 RU half-rack width), surface-, table-, or wall-mountable. All mounting hardware is included with the exception of surface-specific screws and washers.			
Regulatory compliance	CE, FCC Part 15 Class B, RoHS			
Environmental				
Ambient operating temperature range	0-50° C			
Humidity	5 to 85% non-condensing			
Storage temperature	-20 to 70° C			

9

Specifications are subject to change without notice.



Mailing Address:

QSC, LLC

1675 MacArthur Boulevard

Costa Mesa, CA 92626-1468 U.S.

Main Number: +1.714.754.6175

World Wide Web: www.qsc.com

Sales & Marketing:

Voice: +1.714.957.7100 or toll free

(U.S. only) + 1.800.854.4079

FAX: +1.714.754.6174

E-mail: info@gsc.com

QSC

Technical Services

1675 MacArthur Blvd.

Costa Mesa, CA 92626 U.S.

Tel: +1.800.772.2834 (U.S. only)

Tel: +1.714.957.7150

FAX: +1.714.754.6173

Q-SYS™ Customer Support:

Application Engineering and Technical Services Monday - Friday 7 AM to 5 PM PST (Excludes Holidays)

Tel. +1.800.772.2834 (U.S. only)

Tel. +1.714.957.7150

Q-SYS 24/7 Emergency Support* Tel: +1.888.252.4836 (U.S./Canada)

Tel: +1.949.791.7722 (non-U.S.)

 $24/_{7}$

Q-SYS™ Customer Support

*Q-SYS 24/7 Support is for Emergency assistance with Q-SYS systems only. 24/7 support guarantees a call back within 30 min after a message is left. Please include, Name, Company, Call Back Number and description of the Q-SYS emergency for prompt call back. If calling during business hours please use the standard support numbers above.

Q-SYS Support Email qsyssupport@qsc.com

(Immediate email response times not guaranteed)